
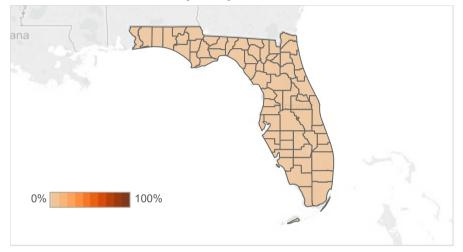
FL EPCS Prescriber and Pharmacy Enablement Status - June 2016





% EPCS Prescriber Enablement By County



• 908 e-prescribers have sent an EPCS transaction in the last 30 days

Methodology:

- **1. Total Prescribers:** total prescribers in both acute and ambulatory settings based on Enclarity data excluding Dentists. Prescribers licensed in multiple states only counted once towards National total.
- 2. Active E-Prescribers: prescribers that have sent e-prescriptions to pharmacies over the Surescripts network in the last 30 days using their EHR software applications.
- **3. Active E-Prescribers EPCS Enabled**: prescribers who use an EHR software that is EPCS certified and audit approved. These prescribers may not yet be sending EPCS transactions, but have sent an e-prescription in the past 30 days.
- **4. Total New Rx and EPCS Transactions**: Surescripts network transactions in the current month from all prescriber settings.

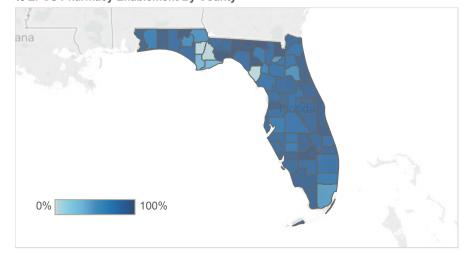
Analysis of Dentists: while dentists were excluded from the Total Prescribers (1) metric, e-prescribing dentists were included in calculations (2) and (3) above. Here are the dentist specific metrics:

Total Prescribers 9.388 Active E-Prescribers 233 Active E-Prescribers EPCS Enabled 84

PHARMACY STATUS

State	Total Pharmacies (1)	Active eRx Pharmacies (2)	EPCS Enabled Pharmacies (3)	% eRx Active Pharmacies	% EPCS Enabled Pharmacies	Total New Rx (4)	EPCS Transactions (4)
FL	4,930	4,539	3,832	92.1%	77.7%	6,829,989	50,245
National	65,065	62,389	55,865	95.9%	85.9%	117,841,199	3,826,539

% EPCS Pharmacy Enablement By County



- 77.7% of pharmacies are EPCS enabled
- 3,832 of 4,930 community pharmacies are EPCS enabled

Methodology:

- 1. Total Pharmacies: total number of pharmacies in the country based on NCPDP data.
- 2. Active eRx Pharmacies: ready and processing e-prescriptions from prescribers applications.
- **3. EPCS Enabled Pharmacies**: certified and audit approved software at prescriber, ready to receive EPCS transactions from prescribers; training may be needed.
- **4. Total New Rx and EPCS Transactions**: Surescripts network transactions in the current month from all prescriber settings.

The Surescripts network data contained herein is provided on an "as is" basis for informational purposes only. Surescripts makes no warranties, either expressed or implied, concerning the accuracy, completeness, reliability or suitability of the data and assumes no liability for any damages caused by inaccuracies in this data or arising from the use or misuse of such data. No part of this document may be reproduced without the written permission of Surescripts.